
Just for Fun: Activity Sheet #2



Name	<u>:</u> :	
Date:		

Inventions of Exploration

Directions: The progress made during Europe's age of exploration was possible only because the explorers had inventions, like the quadrant and compass, to help them. However, even though these inventions made the journeys possible, ocean voyages were still not easy. In this activity, you will come up with an invention that would have helped the explorers cross the oceans more easily. In the space below, draw a picture of what your invention looks like. Then explain what the invention is, how it works, and how it would have helped the explorers on their voyages.



Just for Fun: Activity Sheet #2 (continued)



Name:	·	 	
Date: _		 	

My invention is called the	, and it is
This is how my invention works:	
This is how my invention would have helped explorers:	

Just for Fun: Activity Sheet #3



Name:	 	
Date:_	 	



Preparing for a Voyage—Part 1



Directions: Explorers had to plan carefully for their voyages. They never knew what to expect, and space for supplies was limited. Captains also had to hire a crew that was trustworthy and able, as well as officers to lead the men. Imagine you are the leader of an expedition across the Atlantic. You will need to get your ship ready for the voyage by buying supplies and hire a crew. Below is a list of items you might need for your trip and the cost of each item. You have 50 coins to spend, so spend them wisely! On the lines below, write down the items you purchased. Once you have chosen your items, go to Preparing for a Voyage—Part 2, and see if you are prepared to make it to uncharted lands.

Item	Coins
Cannon	10
Clock	10
Compass	10
Crew (inexperienced)	5
Crew (average)	10
Crew (skilled)	15
Food/water barrel	5
Fresh vegetables	10
Hammock	5
Officer (average)	5
Officer (experienced)	10
Trinket	5

	Item Purchased	Cost
1.		
8.		
	Total Coins Spent:	

Just for Fun: Activity Sheet #3 (continued)



Name	:	 	
Date:			

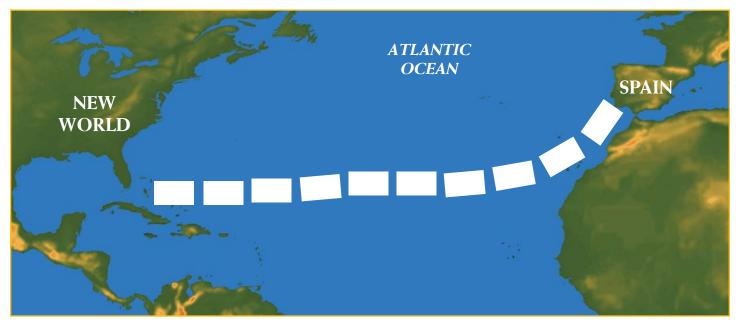


Preparing for a Voyage—Part 2



Directions: The map below shows the sea route you must follow on your expedition. You will start your voyage in Spain. Follow steps 1-7 to make your voyage. Based on the supplies you chose for your voyage, you will move your ship along the route. If you have not reached the New World by the end of step 7, go back to Preparing for a Voyage—Part 1 and start over!

How to Play: Read the instructions in each step. For each space you are allowed to move forward along the route, place an X in the box using a pencil. For each space you must move back, erase an X.



Steps

- 1. You set sail from Spain on a nice, sunny day. Move forward two spaces.
- 2. You reach the open sea, but don't know which way to go. If you bought a **compass**, move forward two spaces. If you did not buy one, do not move this turn while your **crew** figures out what to do. If you did not hire a crew, go back to port and rethink your supplies!
- 3. A fleet from a rival country wants to stop your voyage. If you bought a **cannon**, move forward one space. If you do not have a cannon, move back one space.
- 4. A storm at sea! Your crew must work hard to keep the ship on course. Move according to what kind of crew you hired: inexperienced crew, do not move; average crew, move one space ahead; skilled crew, move two spaces ahead.
- 5. After the storm, some of your men are frightened and wish to turn back. Only your trusted officers can keep the men from taking over the ship. Move according to the officers you have: none, move back one; average officer, move forward one space; experienced officer, move forward two spaces.
- 6. The voyage has taken longer than expected, and supplies are running low, making it difficult for the hungry crew to work. Move forward one space for every **barrel of food and water** you brought.
- 7. *Tierra!* Your voyage should have reached the New World by now. If not, you are lost at sea! If you are lost at sea, go back to Part 1 and try again. This time, use your experience to choose the best items.

Just for Fun: Activity Sheet #1



Name:	
Date:_	

Word Search

Directions: Find each of the words from the word list in the puzzle below. Once you find the word in the puzzle, circle it and put a ✓ next to the word in the word list (see the example). Be sure to check your spelling!

Word List

Amerigo Vespucci

astrolabe

caravel 🗸

Christopher Columbus

chronometer

compass

explorers

Ferdinand Magellan

France

Hispaniola

India

Jacques Cartier

latitude

longitude

map

Portugal

Prince Henry

scurvy

Spain

Vasco da Gama

В	R	D	R	M	M	Y	D	S	A	S	T	R	O	L	A	В	Е	L
X	K	L	E	I	F	Н	Н	U	Z	V	F	T	M	C	B	C	G	O
T	Z	V	I	P	E	N	A	В	C	O	M	P	A	S	S	L	K	Q
I	C	R	T	G	R	X	G	M	C	A	B	G	V	Y	R	O	G	V
U	A	Н	R	T	D	K	E	U	V	M	I	T	N	I	W	N	M	Н
J	M	E	A	A	I	A	Y	L	N	E	S	C	I	Z	E	G	D	I
A	A	D	C	L	N	F	L	O	M	R	E	L	C	R	F	I	N	N
F	G	U	S	Ο	A	R	M	C	K	I	W	R	P	C	R	T	Н	D
R	A	T	E	I	N	A	N	R	P	G	P	A	Q	Н	R	U	V	I
E	D	I	U	N	D	N	S	E	R	O	M	O	S	N	P	D	A	A
T	O	T	Q	A	M	C	R	Н	I	V	I	\bigcirc	R	G	W	E	J	W
E	C	A	C	P	A	E	E	P	N	E	C	P	A	Ţ	I	R	Ο	U
M	S	L	A	S	G	Y	R	O	C	S	D	X	V	R	U	C	X	F
O	A	G	J	I	E	V	O	T	E	P	X	Н	U	S	A	\mathcal{G}	N	A
													P			V	A	N
O	X	V	D	R	L	U	P	I	E	C	Ο	Z	F	V	R	Ç	E	T
R	T	W	N	N	A	C	X	R	N	C	X	J	W	S	D	C	T	T
Н	X	D	M	L	N	S	E	Н	R	I	T	B	S	N	Z	D	Q	H
C	W	G	E	В	P	S	O	C	Y	S	P	A	I	N	Y	T	Н	C

Show What You Know: Activity Sheet #1



Name	:	 	
Date:		 	

Performance Assessment: Written

My Life / ______'s Life

Directions: Choose one explorer that you read about in the book. On the lines below, write one paragraph showing how your life and the explorer's life are similar. Write a second paragraph showing how your life and the explorer's life are different. Be sure to use descriptive words to show the similarities and differences.

My Name:	Explorer's Name:
How our lives are similar:	
How our lives are different:	

Show What You Know: Activity Sheet #2



Performance Assessment: Oral

A Royal Presentation

Directions: During the age of exploration, explorers often had a difficult time getting the ships, men, and supplies needed to discover uncharted lands. Most of the time the voyages were paid for and supported by kings and queens seeking ways to improve the wealth and status of their countries. However, the explorer had to convince the king or queen that the expedition was worthwhile before he or she would support an expedition. In this activity, you will choose one explorer from the book. Imagine you are that explorer and give a presentation to the class, telling them why you should be given the resources to lead an expedition. In your presentation, be sure to cover the points listed below.

Your presentation should include:

- why you are qualified to be an explorer
- what you hope to find on your travels
- what good your efforts will do for the king and queen (money, trade routes, etc.)
- why you want to explore
- a list of supplies you will need for your voyage

Bonus: Dress up in costume as the explorer for your presentation!





Performance Assessment: Visual

Explorers Then and Now

Directions: Choose an explorer you read about in the book and someone from modern times who you consider to be an explorer (an oceanographer, astronaut, traveler, etc). On a piece of poster board, make a collage comparing and contrasting the two explorers.

Important information to include:


- the explorers' names
- where they explored
- when they explored
- what tools they used to explore

- who they were supported by
- why they explored
- what they discovered
- how their explorations affected other people

You will need:

- pictures from old magazines and newspapers
- scissors
- glue or paste

- markers
- white poster board (11" x 14" or larger)
- glitter, buttons, stickers, and other decorations



Take a Test: Activity Sheet #1



Name	:	 	
Date:			

Choose the Best Answer

Directions: Read each question and circle the best answer. 1. The horizontal lines on a map that help sailors measure their position north or south of the equator are called lines of _ a. longitude b. latitude c. the equator d. chronometer 2. Prince Henry the Navigator proved that the sea would not turn into boiling blood when he sailed past what? a. Cape Bajador b. La Navidad c. Ceuta d. Spice Islands 3. What country turned down Columbus, forcing him to go to Spain to support his voyage? a. France b. Portugal c. Italy d. India 4. When he sailed to the New World, Amerigo Vespucci was not a sailor, but a _____ a. patron b. cook c. mapmaker d. writer 5. When Vasco da Gama sailed around Africa to India, he found that the Indians already had strong trading ties with the a. French b. Taino c. Arabs d. Huron 6. To keep Magellan from finding a route to the Spice Islands from Spain, the Portuguese hired workers to a. load barrels with rats on his ships b. provide false information about how much food was on his ships

(continued on next page)

c. steal his sails

d. throw rocks at sailors

Take a Test: Activity Sheet #1 (continued)



Name	:	 	
Date:			

- 7. What was Jacques Cartier looking for when he explored North America?
 - a. old Viking settlements
 - b. a place for his descendants to settle
 - c. a northwest passage through Canada
 - d. a supply of furs to make coats for the king of France
- 8. What fort did Columbus set up during his trip in 1492?
 - a. Genoa
 - b. Hispaniola
 - c. Palos
 - d. La Navidad
- 9. Vasco da Gama is thought to be the first European sea captain to use what to cross the Atlantic Ocean?
 - a. southeast trade winds
 - b. longitude
 - c. a quadrant and compass
 - d. a caravel
- 10. What did Magellan name the strait he passed through on November 1, 1519?
 - a. Strait of Mar Pacifico
 - b. Strait of All Saints
 - c. Strait of Magellan
 - d. Strait of South America

Take a Test: Activity Sheet #2



Mingle and Match

Directions: Cut apart the boxes below. Spread the words out on one side of a table and the descriptions out on the other side of the table. Match each word with its correct description.

Words			
Prince Henry of Portugal	latitude		
caravel	Jacques Cartier		
Christopher Columbus	scurvy		
quadrant	Huron		
Amerigo Vespucci	Strait of Magellan		
trinket	Arawaks		
Vasco da Gama	Cape of Good Hope		
strait	Queen Isabella		
Ferdinand Magellan	gulf		

Descriptions			
native people	sailed east around		
of Hispaniola	Africa to India		
explored Canada	named the		
for France	Pacific Ocean		
a small	a water passage		
inexpensive	connecting two larger		
ornament	bodies of water		
an instrument	large area of		
used to find	ocean partly		
a ship's latitude	enclosed by land		
has two continents	a native people		
named after him	of Canada		
started a school of navigation	supported Columbus's voyages		
first European to sail west toward Asia	located at the tip of Africa		
a type of ship invented during the 1400s	horizontal grid lines		
a disease caused	located at the		
by lack of	southern end of		
vitamin C	South America		

Take a Test: Activity Sheet #3



Name:	 	
Date:_	 	

Which Word Doesn't Belong?

Directions: In the word groups below, circle the word that does not go with the others. Then write the reason that word doesn't fit in the word group.

1.	quadrant	chrono	meter compass	(hammock)	
	The word	hammock	does not fit in this group because_	a hammock is a bed for	
	sailors an	d not a naviga	tional instrument.		
2.	Atlantic	Indian	Pacific	Mediterranean	
	The word		does not fit in this group because_		_
					_
3.	biscuits	fish		scurvy	
	The word		does not fit in this group because_		_
					_
4	. 10	4 1	4 . 1		
4.	gulf		peninsula		
	The word		does not fit in this group because_		_
					_
5.	Hispaniola	Ceuta	Calicut	Genoa	
	•				
			4000 nov nv m vmo 8.04p 2004400_		
6.	Pinta	Niña	Isabella	Santa Maria	
	The word		does not fit in this group because_		

Take a Test: Activity Sheet #3 (continued)



Name:	 	
Date:	 	

7.	Columbus	di Medici	da Gama	Cartier	
	The word	does not	fit in this group because_		
8.	Queen Isabella	Prince Henry	King Ferdinand	Francis I	
	The word	does not	fit in this group because_		
9.	gold	maps	spices	trinkets	
	The word	does not	fit in this group because_		
10.	France	India	Portugal	Spain	
	The word	does not	fit in this group because_	· 	
11.	Arawaks	Hottentots	Huron	Mombasa	
	The word	does not	fit in this group because_		
12.	captain	knight	officer	sailor	
	The word	does not	fit in this group because_		